Apeer





Apeer

Apeer44 is the coolest way to express your sense of style. Choose from our collection of designer doors, crafted glass and uber-fashionable furniture to set your house apart from the rest. You never know, you might even start a trend.

Door Trent

We have a door for every style, taste and personality.

Apeer44 doors don't just look good, they are good. Robustly built to withstand anything the UK's rough Oceanic climate can throw at them, these doors never lose their good looks. And they keep out unwanted guests too. Strong, police approved hinges and locks plus a reinforced inner core make their security as strong as their looks.



Door Gleneagles



Door Ribble



Door Augusta



Door Silka Augusta Long



Door Thames




Door Ribble





Door Yarrow


OnTrend



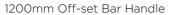


Love handles.

Check out our latest set of black handles along with our new range of bar pull handles including square stainless steel, black circular and off-set.



Lynx - Black Round Handle











1200mm Black Bar Handle



1500mm Square Bar Handle

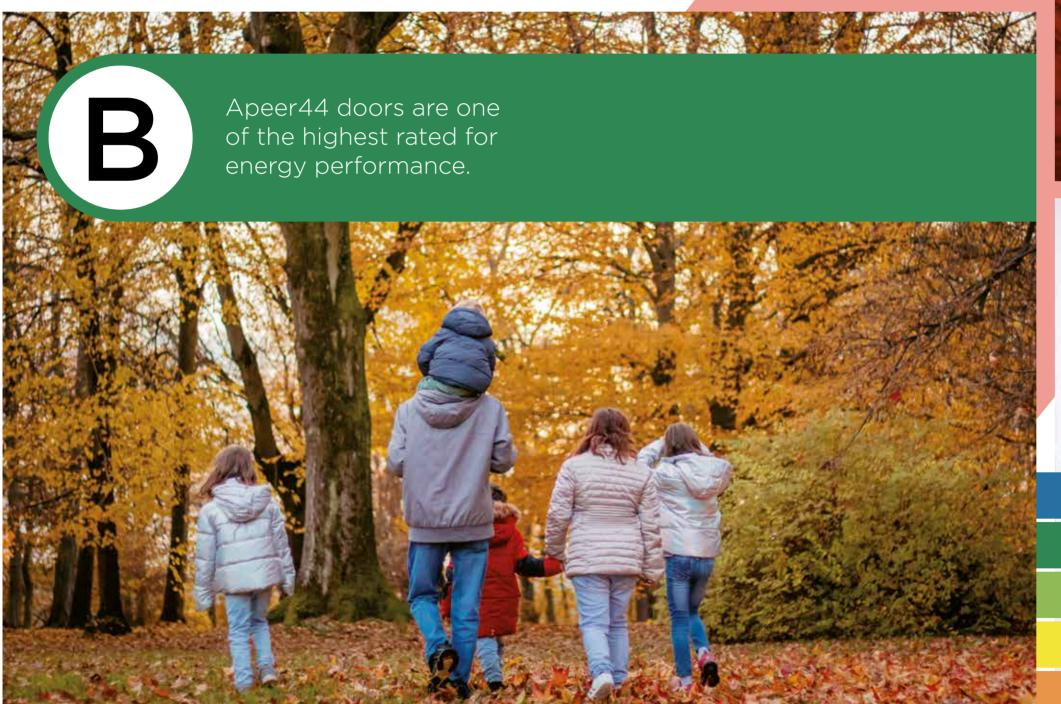





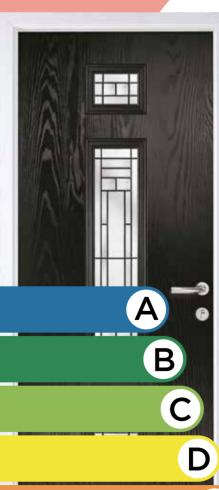
Polaris - Black Square Handle

This season's collection is ready for every season's weather.

Apeer44 doors don't just look good, they are good. Robustly built to withstand anything the UK's rough Oceanic climate can throw at them. For all you know, it could be blowing a gale outside, lashing rain or hailstones. Maybe all three at once. But you can't hear the wind's howl or feel the temperature drop. That's because you have an Apeer front door.







The energy efficiency of your door can impact the overall performance of your home.

Apeer44 doors are one of the highest rated for energy performance, and with rising energy costs our doors keep more heat in your home and more money in your pocket.







Apeer will add to Yale's standard guarantee and increase the amount to £2000, if registered within 30 days of purchase with Yale and Apeer, and inline with the T&Cs.

Apeer anti-burglary cylinder snap

guarantee in conjunction with Yale

See website for registration details.

High density core with LVL engineered timber wood offers increased sound and

Along with a high security, high strength reinforced polymer insert to stop cut-through.

energy efficiency.









Yale

Weather deflectors are fitted to protect against the elements.

All Apeer glass is Kitemarked, toughened, double glazed glass.






In order to ensure the best quality accessories are used Apeer reserves the right to replace any of the above options as required. Hardware comes with manufacturer's warranty. Please note the high level automatic lock is not suitable for all users and we recommend you check with your supplier before final order sign off.

14 | APEER 44

Yale SensCheck™ Sensors put you in control of your home security. Using SensCheck™ Sensors, you can check to see the status of your home, from anywhere, anytime.

Yale SensCheck™ Sensors are simple to install in compatible smart doors. Monitor the status of your doors and windows from anywhere at any time via the Yale Smart Living Home App. Receive notifications and tamper alerts straight to your smartphone, or chime notifications when the status or your door or windows change.



Check the status of your doors and windows with your voice.

Integration with Amazon Alexa and Google Assistant makes it even easier to check the status of your home.

Simply ask, '...is the back door locked' or '...is the front door closed', and your voice assistant can tell you in real time if you've locked your door or window, giving you total peace of mind.

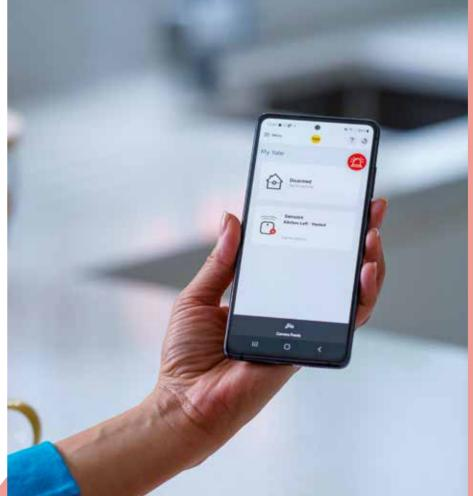
Integration with Philips Hue means your lights will flash once when alarm is armed, or disarmed. It can also act as a visual deterrent alongside notifications and audible alarm from the Sync Hub.

Senscheck must be specified at the time of order and it cannot be fitted once the door is installed



Benefits of SensCheck™ include:

- Sensor status notifications and tamper alerts
- Geo-fencing notifications
- Part Arm functionality
- Chime notifications
- Integration with Amazon Alexa, Google Assistant and Philips Hue
- BSI IoT accredited
- Ability to upgrade to full Yale Smart Security System







You pick the colour, we match it.

If one of our 27 colours isn't exactly what you're looking for, our manufacturing process enables you to match your door to most colours. Simply bring along a RAL or BS colour reference and we'll match it.







Doors with a unique personality: yours!

Your front door is the focal point of your home's façade. But it's more than just an entrance. It speaks to the world on your behalf. It reflects your personality and stands for the same things you do. And if it's also about standing out from the crowd, our standard colour choices or colour matching options are right up your street.

Check out our standard and premium colour palettes.

LOW MAINTENANCE

To keep your Apeer door looking great, gently wipe down your door with warm soapy water and a soft cloth.

STANDARD COLOURS



PREMIUM COLOURS



Metallic Colours are not available. There is an extra charge for Premium and RAL/BS colours. We may not be able to match all RAL/BS colours. 5 year guarantee on Premium Colours.





NEW

Contemporary Flat Grained Trim

Be eclectic by combining a grained finish with a modern squared-off flat profile that complements a contemporary Flush or designer Monza II door.



Traditional Moulded Grained Trim

The traditional choice with a moulded design and a grained finish to suit a more conventional door design.



NEW

Modern Flat Stipple Trim

The contemporary one, with a squared-off flat profile and smooth stippled finish that perfectly matches Silka, our aluminium-effect composite door.

Gleneagles

Door Style: DCP22, Glass Code: RG62 Reflections Colour: Cream





Door Style: DCP22 Glass Code: RG170 Horizon Colour: Chartwell Green



Door Style: DCP22 Glass Code: RG169 Aurora Colour: Agate Grey





Door Style: DCP22 Glass Code: RG160 New Orleans Colour: Black

Yarrow 2

Door Style: DMR2, Glass Code: RG42 Dorchester Blue Colour: Turquoise Blue



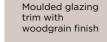


Door Style: DMR2 Glass Code: RG44 Reflections Colour: Porcelain Blue



Door Style: DMR2 Glass Code: RG43 Simplicity Colour: Dark Red









Door Style: DMR2 Glass Code: RG42 Dorchester Green Colour: Chartwell Green

Merion

Door Style: DCG3, Glass Code: RG171 New Orleans Colour: Anthracite Grey



Door Style: DCG3 Glass Code: SB27 Colour: Agate Grey



Door Style: DCG3 Glass Code: SB123 Colour: White





Moulded glazing trim with woodgrain finish

Door Style: DCG3 Glass Code: SB121 Colour: Chartwell Green



RG glass designs are only available in the door styles shown and are not available on other door styles.

Matching fully glazed sidelights are not available for RG glass, some RG glass is available with matching side panels.

There is no choice of backing glass with RG glass. RG glass is only available as shown and cannot be changed by Apeer.

Thames 2

Door Style: DMM2, Glass Code: RG16 Prairie Sidelight Glass: Gluechip, Colour: Anthracite Grey



Thames 1



Door Style: DMM1 Colour: Black

Thames 2



Door Style: DMM2 Glass Code: RG24 Elegance Colour: Steel Blue



Door Style: DMM2 Glass Code: RG16 Prairie Colour: Steel Blue

Moulded glazing trim with woodgrain finish



Thames 2



Door Style: DMM2 Glass Code: RG21 Reflections Colour: Chartwell Green

Thames 2

Door Style: DMM2, Glass Code: RG21 Reflections Sidepanel Glass: RG21SL Reflections, Colour: White



Door

Every effort has been made to reproduce the colour of our Apeer doors and the coloured film in the decorative glass designs. However, printing constraints will give rise to some colour deviation.

Please note the grain on the GRP Apeer door does not replicate the grain on the frames as it is a PVC foil. Sidelight and toplight designs will depend on sidelight and toplight final sizes and may vary from design shown. Coloured film in glass designs is not an exact match to the door colour. The position of bar pull handles may change from the picture shown depending on the width of your door.

Thames 2



Door Style: DMM2 Glass Code: RG150 Beaumont Sidelight Glass: Flemish Colour: Dark Red



Thames 2

Door Style: DMM2 Glass Code: RG151 New Orleans Sidelight Glass: SB26 Colour: Chartwell Green Moulded glazing trim with woodgrain finish



Thames 2

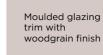


Door Style: DMM2 Glass Code: RG23 Murano Black Colour: Black

Door Style: DMA3, Glass Code: RG1 Simplicity Colour: Dark Green



Lagan 3





Lagan 1



Door Style: DMA2 Glass Code: RG18 Prairie Colour: Dark Red



Door Style: DMA3 Glass Code: RG36 Zinc Clarity Colour: Chartwell Green





Door Style: DMA1 Glass Code: Solid Colour: Steel Blue



Every effort has been made to reproduce the colour of our Apeer doors and the coloured film in the decorative glass designs. However, printing constraints will give rise to some colour deviation. Please note the grain on the GRP Apeer door does not replicate the grain on the frames as it is a PVC foil. Sidelight and toplight designs will depend on sidelight and toplight final sizes and may vary from design shown. Coloured film in glass designs is not an exact match to the door colour. The position of bar pull handles may change from the picture shown depending on the width of your door.

Lagan 3

Door Style: DMA3, Glass Code: RG18 Prairie, Colour: Black



Lagan 3



Door Style: DMA3 Glass Code: RG182 New Orleans Colour: Orchid Pink



Moulded glazing trim with woodgrain finish



Lagan 3



Door Style: DMA3 Glass Code: RG35 Reflections Colour: Anthracite Grey

Ribble

Door Style: DMG3, Glass Code: RG155 Reflections Sidepanel Glass: RG21SL Reflections glass, Colour: Anthracite Grey



Welland



Door Style: DMG4 Glass Code: External Bar Colour: Cream



Ribble

Door Style: DMG3 Glass Code: SQL Square Lead Colour: Rosewood



Ribble

Door Style: DMG3 Glass Code: RG154 Beaumont Sidepanel Glass: RG150SL Beaumont Colour: White

RG glass designs are only available in the door styles shown and are not available on other door styles.

Matching fully glazed sidelights are not available for RG glass, some RG glass is available with matching side panels.

There is no choice of backing glass with RG glass. RG glass is only available as shown and cannot be changed by Apeer.



Ribble



Door Style: DMG3 Glass Code: RG40 Murano Black Colour: Black

Every effort has been made to reproduce the colour of our Apeer doors and the coloured film in the decorative glass designs. However, printing constraints will give rise to some colour deviation. Please note the grain on the GRP Apeer door does not replicate the grain on the frames as it is a PVC foil. Sidelight and toplight designs will depend on sidelight and toplight final sizes and may vary from design shown. Coloured film in glass designs is not an exact match to the door colour. The position of bar pull handles may change from the picture shown depending on the width of your door.

Door Style: DMD2, Glass Code: RG156 Crystal Flowers Sidelight Glass: SB27 with Clear backing glass, Colour: Porcelain Blue



Eden



Door Style: DMD2 Glass Code: RG4 Elegance Colour: Cream





Door Style: DMD2 Glass Code: RG41 Reflections Colour: Black



Nen

Door Style: DMD3 Glass Code: RG157 Grid Lite Etch Sidelight Glass: SB27 Colour: Agate Grey







Eden

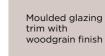



Door Style: DMD2 Glass Code: Diamond Lead Colour: Oak

Door Style: DML2, Glass Code: RG29 Classic Colour: Chartwell Green



Tweed





Medina



Door Style: DML3 Glass Code: RG16 Prairie Colour: Green



Door Style: DML3 Glass Code: RG11 Simplicity Colour: Dark Red





Door Style: DML2 Glass Code: RG23 Murano Black Colour: Steel Blue



Door Style: DMC3, Glass Code: RG1 Simplicity Colour: Dark Red











Spey 3



Door Style: DMC5 Glass Code: External Bar Colour: Black



Door Style: DMC2 Glass Code: RG34 Abstract Colour: Dark Green



Door Style: DMC3 Glass Code: RG30 Elegance Colour: Oak





Silka Augusta Long

Door Style: DCS26, Glass Code: RG164 Richmond Colour: Anthracite Grey



Door Style: DCS26 Glass Code: RG163 Chelsea Colour: Porcelain Blue





Door Style: DCS26 Glass Code: RG165 Horizon Colour: Light Blue



Door Style: DCS26 Glass Code: RG54 Linear Colour: Pale Lilac





smooth finish

Door Style: DCS26 Glass Code: RG166 Millennium Colour: White

Silka Augusta Long is manufactured with smooth finish chamfered frame.

RG glass designs are only available in the door styles shown and are not available on other door styles.

Matching fully glazed sidelights are not available for RG glass, some RG glass is available with matching side panels.

There is no choice of backing glass with RG glass. RG glass is only available as shown and cannot be changed by Apeer.

Silka Oakmont

Door Style: DCS34, Glass Code: SB123 Sidelight Glass: Minster, Colour: Black





Door Style: DCS34 Glass Code: SB26 Colour: Burgundy



Door Style: DCS34 Glass Code: SB27 Colour: Traffic Yellow



Flat glazing trim with smooth finish





Door Style: DCS34 Glass Code: SB121 Colour: Steel Blue

Silka Oakmont is manufactured with smooth finish chamfered frame.

RG glass designs are only available in the door styles shown and are not available on other door styles.

Matching fully glazed sidelights are not available for RG glass, some RG glass is available with matching side panels.

There is no choice of backing glass with RG glass. RG glass is only available as shown and cannot be changed by Apeer.

Sunningdale

Door Style: DCP16, Glass Code: RG172 Aurora







Door Style: DCP0 Glass Code: Solid Colour: Anthracite Grey



Door Style: DCP16 Glass Code: SB26 Colour: Chartwell Green



Moulded glazing woodgrain finish





Door Style: DCP16 Glass Code: RG35 Reflections Colour: Cream

Augusta Long

Door Style: DCP26, Glass Code: RG54 Linear Colour: Black





Door Style: DCP26 Glass Code: RG162 Aurora Colour: Anthracite Grey



Door Style: DCP26 Glass Code: RG165 Horizon Colour: Mandarin Orange



Door Style: DCP26 Glass Code: RG166 Millennium Colour: Porcelain Blue



Door Style: DCP26 Glass Code: RG164 Richmond Colour: Traffic Red





Door Style: DCP26 Glass Code: RG163 Chelsea Colour: Cream

Belfry

Door Style: DCP5, Glass Code: RG173 Greenwich Colour: Chartwell Green



Door Style: DCP5 Glass Code: SB27 Colour: Orchid Pink



Door Style: DCP5 Glass Code: SB123 Colour: Cream





Flat glazing trim with woodgrain finish

Door Style: DCP5 Glass Code: RG174 Bullseye Colour: Black



RG glass designs are only available in the door styles shown and are not available on other door styles.

Matching fully glazed sidelights are not available for RG glass, some RG glass is available with matching side panels.

There is no choice of backing glass with RG glass. RG glass is only available as shown and cannot be changed by Apeer.

Vilamoura

Door Style: DCP33, Glass Code: RG176 Reflections Colour: Light Blue



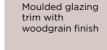


Door Style: DCP33 Glass Code: SB27 Colour: Turquoise Blue



Door Style: DCP33 Glass Code: RG20 Tahoe Black Colour: Traffic Red









Door Style: DCP33 Glass Code: RG175 New Orleans Colour: Black

Flat glazing trim with woodgrain finish

Oakmont

Door Style: DCP34, Glass Code: SB123 Colour: Porcelain Blue






Door Style: DCP34 Glass Code: SB26 Colour: Cream



Door Style: DCP34 Glass Code: RG45 Tahoe Black Colour: Green Mist







Door Style: DCP34 Glass Code: SB121 Colour: Anthracite Grey

Augusta

Door Style: DCP38, Glass Code: RG178 Horizon Colour: Cream

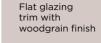


Door Style: DCP38 Glass Code: SB27 Colour: Antique Pink



Door Style: DCP38 Glass Code: RG177 Aurora Colour: Cream










Door Style: DCP38 Glass Code: RG179 Chelsea Colour: Black

Monza II Augusta Long

Door Style: DCM29 Hinge Side Glass, Glass Code: RG163 Chelsea, Colour: Anthracite Grey



Door Style: DCMO Glass Code: Solid Colour: Agate Grey



Door Style: DCM26 Centre Glass Glass Code: RG166 Millennium Colour: Anthracite Grey



Door Style: DCM26 Centre Glass Glass Code: RG165 Horizon Colour: Dark Green



Door Style: DCM26 Centre Glass Glass Code: RG164 Richmond Colour: Light Blue





Door Style: DCM26 Centre Glass Glass Code: RG162 Aurora Colour: Traffic Yellow

Monza II Augusta

Door Style: DCM38, Glass Code: RG177 Aurora Colour: Agate Grey





Door Style: DCM38 Glass Code: RG178 Horizon Colour: Cream



Door Style: DCM38 Glass Code: RG179 Chelsea Colour: Black



Flat glazing trim with woodgrain finish





Door Style: DCM38 Glass Code: SB27 Colour: Traffic Red

Monza II Oakmont

Door Style: DCM34, Glass Code: SB123 Colour: Agate Grey



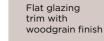


Door Style: DCM34 Glass Code: SB121 Colour: Black



Door Style: DCM34 Glass Code: SB26 Colour: Light Grey










Door Style: DCM34 Glass Code: SB27 Colour: Dark Green

Mersey

Door Style: DMP2, Glass Code: BO500, Sidelight Glass: BO500 with Minster backing glass, Colour: Black





Door Style: DMP2 Glass Code: RG46 Elegance Colour: White



Door Style: DMP2 Glass Code: RG45 Tahoe Black Colour: Steel Blue



Moulded glazing trim with woodgrain finish






Door Style: DMP2 Glass Code: RG47 Abstract Colour: Dark Red

Avon

Door Style: DMP33, Glass Code: SB27, Sidelight Glass: SB27 with Clear backing glass, Colour: Anthracite Grey



Every effort has been made to reproduce the colour of our Apeer doors and the coloured film in the decorative glass designs. However, printing constraints will give rise to some colour deviation. Please note the grain on the GRP Apeer door does not replicate the grain on the frames as it is a PVC foil. Sidelight and toplight designs will depend on sidelight and toplight final sizes and may vary from design shown. Coloured film in glass designs is not an exact match to the door colour. The position of bar pull handles may change from the picture shown depending on the width of your door.



Door Style: DMP33 Glass Code: BO500 Colour: Porcelain Blue



Door Style: DMP33 Glass Code: FT50 (no sandblasting) Colour: Traffic Yellow



Door Style: DMP33 Glass Code: TP4 Sidelight Glass: TP4 with Minster backing glass Colour: Antique Pink (RAL 3014)



Moulded glazing trim with woodgrain finish


Door Style: DMP33 Glass Code: RG20 Tahoe Black Colour: Pale Lilac

RG glass designs are only available in the door styles shown and are not available on other door styles.

Matching fully glazed sidelights are not available for RG glass, some RG glass is available with matching side panels.

There is no choice of backing glass with RG glass. RG glass is only available as shown and cannot be changed by Apeer.

Door Style: DMP12, Glass Code: FT50 on clear glass, Sidelight Glass: SB27 with Clear backing glass, Colour: Black





Door Style: DMP12 Glass Code: SB123 Colour: Light Blue



Door Style: DMP12 Glass Code: SB26 Colour: Traffic Yellow



Moulded glazing trim with woodgrain finish





Door Style: DMP12 Glass Code: SB27 Colour: Light Grey

Tees

Door Style: DMP16, Glass Code: RG21 Reflections, Sidelight Glass: SB27 with Clear backing glass, Colour: White



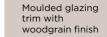


Door Style: DMP16 Glass Code: SB121 Colour: Traffic Red



Door Style: DMP16 Glass Code: SB27 Colour: Porcelain Blue









Door Style: DMP16 Glass Code: RG23 Murano Black Colour: Black

Forth

Door Style: DMP6, Glass Code: SB27, Sidelight Glass: SB27 with Clear backing glass, Colour: Dark Green



Forth



Door Style: DMP6 Glass Code: RG35 Reflections Colour: Black



Wye

Door Style: DMP4 Glass Code: SB27 Colour: Dark Green Wye



Door Style: DMP4 Glass Code: RG20 Tahoe Black Colour: Anthracite Grey



Forth

Door Style: DMP6 Glass Code: FT50 (no sandblast) Colour: Green Mist Moulded glazing trim with woodgrain finish



Forth



Door Style: DMP6 Glass Code: RG18 Prairie Colour: Light Grey

Every effort has been made to reproduce the colour of our Apeer doors and the coloured film in the decorative glass designs. However, printing constraints will give rise to some colour deviation. Please note the grain on the GRP Apeer door does not replicate the grain on the frames as it is a PVC foil. Sidelight and toplight designs will depend on sidelight and toplight final sizes and may vary from design shown. Coloured film in glass designs is not an exact match to the door colour. The position of bar pull handles may change from the picture shown depending on the width of your door.

RG glass designs are only available in the door styles shown and are not available on other door styles.

Matching fully glazed sidelights are not available for RG glass, some RG glass is available with matching side panels.

There is no choice of backing glass with RG glass. RG glass is only available as shown and cannot be changed by Apeer.

Trent

Door Style: DMP26, Glass Code: RG54 Linear, Sidelight Glass: SB27 with Clear backing glass, Colour: Light Grey




Trent




Door Style: DMP26 Glass Code: RG165 Horizon Colour: White



Door Style: DMP29 Glass Code: RG164 Richmond Colour: Light Blue



Moulded glazing trim with woodgrain finish



Trent



Door Style: DMP26 Glass Code: RG162 Aurora Colour: Mandarin Orange

Reflections Glass



GLASS DESIGN KEY FEATURES

Textured Bevelled Glass
Grey Bevelled Glass
Black-Chrome Plated Cames
Textured Glass
Clear Bevelled Glass



PREMIUM, HANDCRAFTED, ELEGANT, GLASS DESIGN

This stunning contemporary design incorporates clear, textured and subtle grey glass in a striking design, where light beautifully refracts and reflects off the bevelled edges. The glass choices provide high levels of privacy whilst still allowing light to flood into your home. The design is manufactured using high gloss, black chrome cameing.







New Orleans Glass



GLASS DESIGN KEY FEATURES

Diamond Glass Flute Lite Glass 5mm Clear Glass Bevels Black Cameing



PREMIUM, HANDCRAFTED, ELEGANT, GLASS DESIGN

The complex bevelled design combined with stunning textured glass creates a design with undoubted kerb appeal and 'Wow Factor'. New Orleans combines the opulence and architecturally inspired design flair associated with the 'Big Easy' and is undoubtedly set to become one of our most popular designs.







Prairie Glass



GLASS DESIGN KEY FEATURES

Clear Glass Bevels Spectrum Grey Baroque Glass Spectrum Granite Glass Glue-Chip Bevels & Glue-Chip Glass Polished Zinc Cameing



PREMIUM, HANDCRAFTED, ELEGANT, GLASS DESIGN

Simplicity, balance and exceptional quality. The purity of this linear range draws its inspiration from Frank Lloyd Wright, one of America's greatest architects. Hints of cubism come together with leading edge glass technology to create a wonderful multitextured finish and a surprisingly contemporary design.







Beaumont Glass



GLASS DESIGN KEY FEATURES

Blackened Lead Cames Spectrum Coloured Glass Waterglass Kasumi Textured Glass




PREMIUM, HANDCRAFTED, ELEGANT, GLASS DESIGN

The Beaumont is a very traditionally designed glass reminiscent of designs used in the Victorian period. Using a combination of vibrant coloured glasses against a background of softly rippled glass, finished off with blackened cames, this design is ideal for doors in period properties.

PRIVACY LEVEL 1 2 3 4 5





Our new glazed GRP side panels add style and sophistication to your home.

The ultimate partner to your door. Perfectly match your door glass design with your sidelight glass using our latest innovation in sidelight design. The moulded glazing trim matches perfectly to the door and we ensure a designer look by lining the top of the door and side panel trims across the full width of your door set.



Apeer side panels are made using high strength glass fibre laminate, utilising a combination of glass fibre weave, reinforced with magnesium silicate board and high density foam to ensure the ultimate in security and energy efficiency.














Max width: 550mm inc frame Max height: same height as door Min width: TBC Min height: TBC Witness lines are visible between the horizontal and vertical panels that make up the doors and side panels. Combined with our realistic grained finish, the witness lines add to the natural look of your door.

ACCESSORIES

Designed with care and crafted to last, our accessories have been created to complement our door collections. From traditional rustic metalwork to high-end polished chrome, you don't have to look further than the next few pages to complete your Apeer door.



PREMIUM

Architectural Door Furniture

Architectural Door Furniture is available in 2 colours: Chrome & Satin Silver

Door Handle shown in Chrome



Door Knocker shown in Chrome





Push-in Letterplate shown in Chrome

PREMIUM

Heritage Door Furniture

Bull Ring Knocker Shown in Satin Silver





Our Heritage range has been designed with curved corners on the handle and letterplate to suit a more traditional style.

Heritage Door Furniture is available in 2 colours: Chrome & Satin Silver

Doctors Knocker only available in Chrome as shown





Push-in Letterplate Shown in Chrome

Door Pull Shown in Satin Silver

Door Handle Shown in Chrome

PREMIUM

Limited Edition Door Knockers



Our Bumble Bee, Dragonfly and Heart Knockers are only available in Chrome and can only be fitted to certain door styles.

Bumble Bee Knocker Shown in Chrome




Dragonfly Knocker Shown in Chrome



Heart Knocker Shown in Chrome





PREMIUM

Sweet Door Furniture

Door Handle shown in Rose Gold



Sweet Door Furniture is available in 5 colours: Rose Gold, Chrome, Black, Satin Silver and Gold.

Door Knocker shown in Rose Gold



Letterplate and Numeral shown in Rose Gold






PREMIUM

Stainless Steel Door Furniture

Our stainless-steel door furniture is particularly suited to coastal areas with higher salt content in the air. Corrosion-resistant, just like the doors themselves, means minimal upkeep and maximum visual impact.

Door Handle shown in Stainless Steel





Door Knocker and Letterplate both shown in Stainless Steel





PREMIUM

Aspire Door Handle

Door Handle with Escutcheon Plate Shown in Chrome





Aspire Handle available in 2 colours: Chrome & Satin Silver.

Aspire handle is only available fitted to both sides of the door

PREMIUM

Forged Black Door Furniture







Knocker



Push-in Letterplate

Door Pull

PREMIUM

Pewter Door Furniture







Bull Ring Knocker

Spire Knocker



Push-in Letterplate Door Pull

Contemporary Door Handles

Our range of modern, stainless steel and black handles will give your door a super-sleek look.



Lynx - Black Round Handle



Polaris - Black Square Handle



Antares - Stainless Steel Round Handle



Epsilon - Stainless Steel Square Handle




Waist high lock system with round escutcheon plate and Karcher lever handle.

Contemporary Bar Pull Handles

Table showing options for possible handle combinations:

Outside	Inside
Bar Handle + escutcheon plate	Bar Handle + escutcheon plate
Bar Handle + escutcheon plate	Escutcheon + finger pull only
Escutcheon plate and finger pull only	Escutcheon plate and finger pull only
Lever Handle	Lever Handle



Senscheck

Make your doors smarter, with the SensCheck Door Sensors. Fit these sensors into your door and use your Home app to check if doors are open, closed, locked or unlocked.







Know the status of your doors and windows; check whether they are fully or partially secure, all of which can be easily controlled and monitored via the Yale Home App.

Get reminders via Geo-fencing alerts if your doors or windows are left open when you leave the house.

Arm or Part-arm your home to secure only the areas you want to.

Receive Chime notifications when the status of your window or door sensor changes.

Tamper alerts mean you will be notified if there is a status change you didn't expect.

Make your home smart! SensCheck Sensors work with Amazon Alexa, Google Assistant and Philips Hue.

Upgrade to a Yale Sync Smart Home alarm! Once you have the Sync Hub, simply add additional accessories, such as motion detectors.

Door Handles



Door Knockers

Contemporary Knocker




Satin Silver

Also available with spyhole

Urn Knocker







Door Letterplates and Accessories

Letterplates

Antique Black















Escutcheon Plate Shown in stainless steel. Also available in brass.



Finger Pull Shown in stainless steel. Also available in brass and black.



Apeer 44mm Door Butt Hinge Apeer44 doors are fitted with butt hinges. Colour options available.



BACKING GLASS OPTIONS

All of the door designs (except RG glass codes) featured throughout the brochure can be backed with a range of obscure glass to suit all requirements for energy efficiency, safety and privacy. This is our standard range but we can offer more styles upon request. Please note there may be an additional charge for non standard obscure glass patterns. There is no choice of backing glass for any of the RG glass code designs shown.



Security Chain



Square Finger Pull Shown in stainless steel. Also available in black.



Spyholes









Cotswold






Contour



Stippolyte



Satin

Please note Flemish glass once toughened can have a haze effect in the pattern, this is a normal part of the toughening process and is acceptable.

Whilst care is taken to ensure that this brochure is as up-to-date and accurate as possible, no responsibility can be taken by Apeer for any errors or omissions contained herein.

In order to meet customer demand Apeer reserves the right to change the supplier of patterned glass without prior notice.

THRESHOLD OPTIONS



MDS70 Threshold (25mm) Shown with ramp Distance from bottom of door leaf to bottom of threshold 18mm



uPVC Full Frame Threshold Distance from bottom of door leaf to bottom of threshold 56mm



uPVC Low Frame Threshold Distance from bottom of door leaf to bottom of threshold 42mm


HALF AND QUARTER PANELS



Half Panel Sizing

APHP1

Min width - 585mm Min height - 688mm Max width - 900mm Max height - 914mm



Quarter Panel Sizing APQP1

Min width - 264mm Min height - 688mm Max width - 540mm

Max height - 900mm



Flat Panel Sizing APFP1

Max width - 420mm Max height - 885mm



T&G Panel Sizing APTGH

Max width - 1026mm Max height - 1089mm

SIDELIGHTS AND TOPLIGHTS

All decorative glass designs shown in doors with the RG code are available with a choice of sidelight and toplight options as shown. Due to the unique construction of the RG glass it is not possible to create matching sidelights or toplights. RG glass includes: Abstract, Bullseye, Classic, Clarity, Diamond Cut, Dorchester, Elegance, Linear, Matrix, Prairie, Reflections, Royale, Simplicity, Symphony and Tahoe.



Clear on Clear





Gluechip Toplight



Gluechip



Clear on Obscure (choice of six standard glass patterns)



Sandblasted with Clear Border

























































SILKA OAKMONT DCS34

















WELLAND DMG4



































Apeer

#morethanadoor



Apeer is a registered brand of New World Developments Ltd. New World reserves the right to make alterations to any of the featured products without prior notice. October 2022